



IP20 🔔 🔣 🕫 CE

DESIGN BY

BIG - Bjarke Ingels Group

DESCRIPTION

The basic form of the Gople Lamp enhances the beauty of glass, hand-processed according to an ancient Venetian technique that gradually turns white glass into crystal glass by combining both upon blowing, thus making each piece unique. More innovative finishes are added, including silver or copper vacuum metallization.

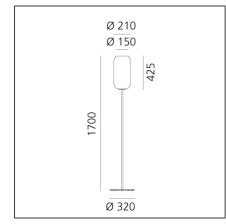
Silver, bronze, copper and blue finishes are made with an innovative and sustainable metal vacuum deposition process.

From the point of view of environmental-friendliness, "sputtering" is the absolutely cleanest coating technology for the type of metal used and because all emissions are abated, in particular those into the atmosphere of sulphuric acid and cyanides produced by galvanic processes.

Solid paint with up to 5% of solvents (compared to 75% of traditional products) is employed for the successive protective clearcoat phase.

The process generates very little waste and the resulting finish is particularly resistant over time. In any of these cases, glass finishing is designed to ensure the best relation with the emitted light, screening the source and maximizing direct emission through transparency. The most basic version with the traditional E27 or E14 joint is designed to provide different performance levels compared to the more innovative RWB version, where colours can be combined with each other to create lightscapes that meet space requirements. It is a timeless solution for its flexibility in adjusting to the development of standard source technologies.

TECHNICAL DRAWINGS



FEATURES

| Article Code: | 1410050A | Material: | Blown glass, |
|---|----------------------|-----------|---------------------|
| Colour: | Blue | | aluminium |
| Installation: | Suspension | Series: | Design, 2019 |
| Environment: | Indoor | | Artemide Collection |
| DIMENSIONS | | | |
| Height: | cm 120 | | |
| Base Diameter: | cm 25 | | |
| SOURCES NOT IN | | | |
| SOOKELS NOT IN | | | |
| Category: | LED | | |
| | | | |
| Category: | LED | | |
| Category: Number: | LED 1 | | |
| Category: Number: Watt: | LED 1 20W | | |
| Category: Number: Watt: Type: | LED 1 20W 2 | | |
| Category: Number: Watt: Type: Socket: | LED 1 20W 2 | сст: | 3000К |



Gople Floor - Bronze



IP20 🔔 🔣 🕫 CE

DESIGN BY

BIG - Bjarke Ingels Group

DESCRIPTION

The basic form of the Gople Lamp enhances the beauty of glass, hand-processed according to an ancient Venetian technique that gradually turns white glass into crystal glass by combining both upon blowing, thus making each piece unique. More innovative finishes are added, including silver or copper vacuum metallization.

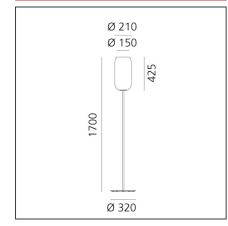
Silver, bronze, copper and blue finishes are made with an innovative and sustainable metal vacuum deposition process.

From the point of view of environmental-friendliness, "sputtering" is the absolutely cleanest coating technology for the type of metal used and because all emissions are abated, in particular those into the atmosphere of sulphuric acid and cyanides produced by galvanic processes.

Solid paint with up to 5% of solvents (compared to 75% of traditional products) is employed for the successive protective clearcoat phase.

The process generates very little waste and the resulting finish is particularly resistant over time. In any of these cases, glass finishing is designed to ensure the best relation with the emitted light, screening the source and maximizing direct emission through transparency. The most basic version with the traditional E27 or E14 joint is designed to provide different performance levels compared to the more innovative RWB version, where colours can be combined with each other to create lightscapes that meet space requirements. It is a timeless solution for its flexibility in adjusting to the development of standard source technologies.

TECHNICAL DRAWINGS



FEATURES

| FEATURES | | | |
|-----------------|------------|-----------|---------------------|
| Article Code: | 1410060A | Material: | Blown glass, |
| Colour: | Bronze | | aluminium |
| Installation: | Suspension | Series: | Design, 2019 |
| Environment: | Indoor | | Artemide Collection |
| DIMENSIONS | | | |
| Height: | cm 120 | | |
| Base Diameter: | cm 25 | | |
| SOURCES NOT INC | LUDED | | |
| Category: | LED | | |
| Number: | 1 | | |
| Watt: | 20W | | |
| Туре: | 2 | | |
| Socket: | E27 | | |
| LUMINAIRE | | | |
| Watt: | 20W | CCT: | 3000K |
| | | CRI: | 80 |



Gople Floor - Copper



IP20 🔔 🔣 🕫 CE

DESIGN BY

BIG - Bjarke Ingels Group

DESCRIPTION

The basic form of the Gople Lamp enhances the beauty of glass, hand-processed according to an ancient Venetian technique that gradually turns white glass into crystal glass by combining both upon blowing, thus making each piece unique. More innovative finishes are added, including silver or copper vacuum metallization.


Silver, bronze, copper and blue finishes are made with an innovative and sustainable metal vacuum deposition process.

From the point of view of environmental-friendliness, "sputtering" is the absolutely cleanest coating technology for the type of metal used and because all emissions are abated, in particular those into the atmosphere of sulphuric acid and cyanides produced by galvanic processes.

Solid paint with up to 5% of solvents (compared to 75% of traditional products) is employed for the successive protective clearcoat phase.

The process generates very little waste and the resulting finish is particularly resistant over time. In any of these cases, glass finishing is designed to ensure the best relation with the emitted light, screening the source and maximizing direct emission through transparency. The most basic version with the traditional E27 or E14 joint is designed to provide different performance levels compared to the more innovative RWB version, where colours can be combined with each other to create lightscapes that meet space requirements. It is a timeless solution for its flexibility in adjusting to the development of standard source technologies.

TECHNICAL DRAWINGS



FEATURES

| FEATURES | | | |
|--------------------------|--------------------|-----------|---------------------------|
| Article Code: Colour: | 1410040A Copper | Material: | Blown glass, aluminium |
| Installation: | Suspension | Series: | Design, 2019 |
| Environment: | Indoor | | Artemide Collection |
| DIMENSIONS | | | |
| Height: | cm 120 | | |
| Base Diameter: | cm 25 | | |
| SOURCES NOT INC | LUDED | | |
| Category: | LED | | |
| Number: | 1 | | |
| Watt: | 20W | | |
| Туре: | 2 | | |
| Socket: | E27 | | |
| LUMINAIRE | | | |
| Watt: | 20W | CCT: | 3000K |
| | | | |





IP20 🔔 🔣 🕫 CE

DESIGN BY

BIG - Bjarke Ingels Group

DESCRIPTION

The basic form of the Gople Lamp enhances the beauty of glass, hand-processed according to an ancient Venetian technique that gradually turns white glass into crystal glass by combining both upon blowing, thus making each piece unique. More innovative finishes are added, including silver or copper vacuum metallization.

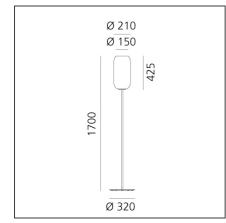
Silver, bronze, copper and blue finishes are made with an innovative and sustainable metal vacuum deposition process.

From the point of view of environmental-friendliness, "sputtering" is the absolutely cleanest coating technology for the type of metal used and because all emissions are abated, in particular those into the atmosphere of sulphuric acid and cyanides produced by galvanic processes.

Solid paint with up to 5% of solvents (compared to 75% of traditional products) is employed for the successive protective clearcoat phase.

The process generates very little waste and the resulting finish is particularly resistant over time. In any of these cases, glass finishing is designed to ensure the best relation with the emitted light, screening the source and maximizing direct emission through transparency. The most basic version with the traditional E27 or E14 joint is designed to provide different performance levels compared to the more innovative RWB version, where colours can be combined with each other to create lightscapes that meet space requirements. It is a timeless solution for its flexibility in adjusting to the development of standard source technologies.

TECHNICAL DRAWINGS



FEATURES

| FEATURES | | | |
|-----------------|------------|-----------|---------------------|
| Article Code: | 1410010A | Material: | Blown glass, |
| Colour: | Silver | | aluminium |
| Installation: | Suspension | Series: | Design, 2019 |
| Environment: | Indoor | | Artemide Collection |
| DIMENSIONS | | | |
| Height: | cm 120 | | |
| Base Diameter: | cm 25 | | |
| SOURCES NOT INC | LUDED | | |
| Category: | LED | | |
| Number: | 1 | | |
| Watt: | 20W | | |
| Туре: | 2 | | |
| Socket: | E27 | | |
| LUMINAIRE | | | |
| Watt: | 20W | CCT: | 3000K |
| | | | |



Gople Floor - White



IP20 🔔 🔣 🕫 CE

DESIGN BY

BIG - Bjarke Ingels Group

DESCRIPTION

The basic form of the Gople Lamp enhances the beauty of glass, hand-processed according to an ancient Venetian technique that gradually turns white glass into crystal glass by combining both upon blowing, thus making each piece unique. More innovative finishes are added, including silver or copper vacuum metallization.

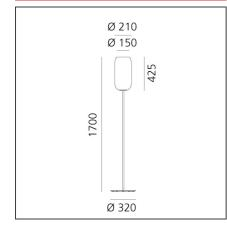
Silver, bronze, copper and blue finishes are made with an innovative and sustainable metal vacuum deposition process.

From the point of view of environmental-friendliness, "sputtering" is the absolutely cleanest coating technology for the type of metal used and because all emissions are abated, in particular those into the atmosphere of sulphuric acid and cyanides produced by galvanic processes.

Solid paint with up to 5% of solvents (compared to 75% of traditional products) is employed for the successive protective clearcoat phase.

The process generates very little waste and the resulting finish is particularly resistant over time. In any of these cases, glass finishing is designed to ensure the best relation with the emitted light, screening the source and maximizing direct emission through transparency. The most basic version with the traditional E27 or E14 joint is designed to provide different performance levels compared to the more innovative RWB version, where colours can be combined with each other to create lightscapes that meet space requirements. It is a timeless solution for its flexibility in adjusting to the development of standard source technologies.

TECHNICAL DRAWINGS



FEATURES

| FEATURES | | | |
|--------------------------|-------------------|-----------|---------------------------|
| Article Code: Colour: | 1410020A White | Material: | Blown glass, aluminium |
| Installation: | Suspension | Series: | Design, 2019 |
| Environment: | Indoor | | Artemide Collection |
| DIMENSIONS | | | |
| Height: | cm 120 | | |
| Base Diameter: | cm 25 | | |
| SOURCES NOT INC | LUDED | | |
| Category: | LED | | |
| Number: | 1 | | |
| Watt: | 20W | | |
| Туре: | 2 | | |
| Socket: | E27 | | |
| LUMINAIRE | | | |
| Watt: | 20W | CCT: | 3000K |
| | | | |